



Excellence from Design to Installation





Sportsfield Specialties, Inc. 41155 State Hwy 10. Delhi, NY 13753

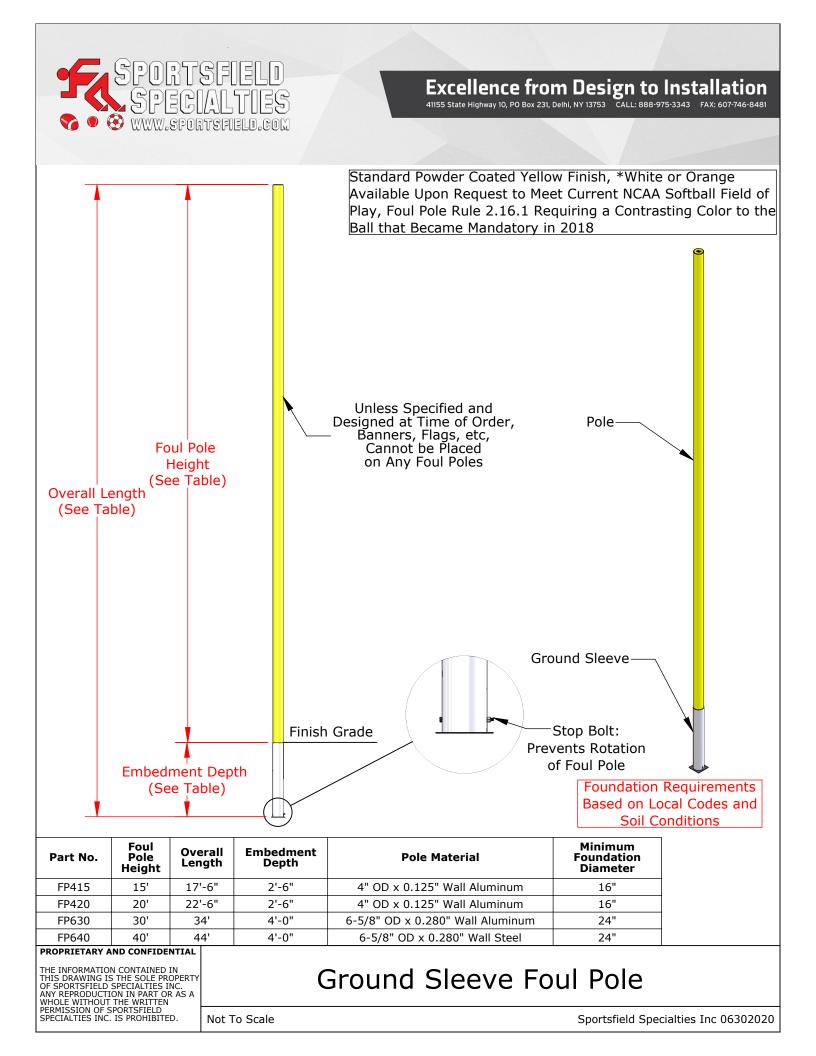


Baseball / Softball Foul Poles

Product Overview

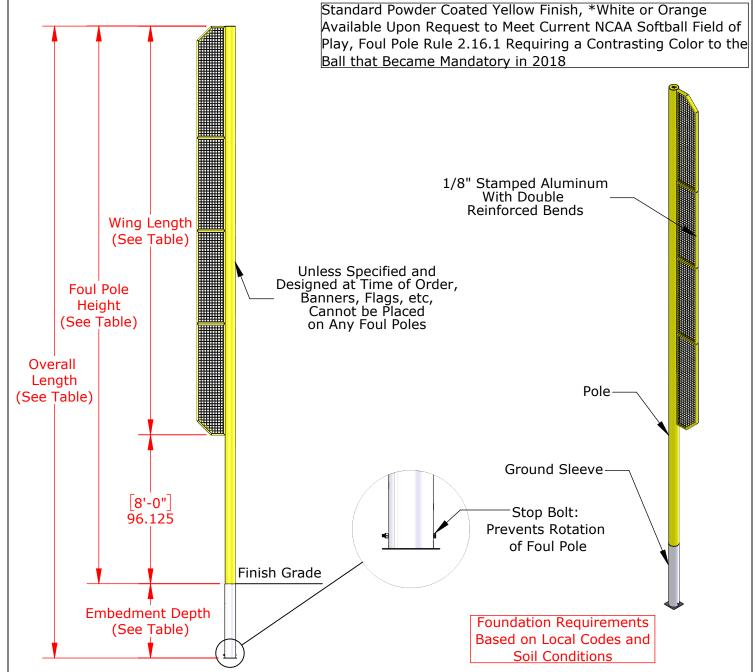
- Standard powder coated yellow, white, or orange finish available to meet NCAA softball field of play, foul pole rule 2.12 requiring a contrasting color to the ball
- Standard pre-engineered heights: 15', 20', 30', 40', 50', 60', 70', and 80'
- Available with or without mesh wing
- Available with stamped drawings and calculations by a licensed professional engineer
- Custom sizes available upon request

Item Number	Product Description Foul pole without mesh wing, ground sleeve inserted - 15'H Foul pole with mesh wing, ground sleeve inserted - 15'H Foul pole with mesh, base plate mount - 15'H Foul pole with mesh, base plate mount - 15'H				
FP415					
FP415PL					
FPW415					
FPW415PL					
FP420	Foul pole without mesh wing, ground sleeve inserted - 20'H				
FP420PL	Foul pole without mesh wing, base plate mount - 20'H				
FPW420	Foul pole with mesh, ground sleeve inserted - 20'H				
FPW420PL	Foul pole with mesh, base plate mount - 20'H				
FP630	Foul pole without mesh wing, ground sleeve inserted - 30'H				
FP630PL	Foul pole without mesh wing, base plate mount - 30'H Foul pole with mesh, ground sleeve inserted - 30'H Foul pole with mesh, base plate mount - 30'H Foul pole without mesh wing, ground sleeve inserted - 40'H				
FPW630					
FPW630PL					
FP640					
FP640PL	Foul pole without mesh wing, base plate mount - 40'H				
FPW640	Foul pole with mesh, ground sleeve inserted - 40'H				
FPW640PL	Foul pole with mesh, base plate mount - 40'H				
FPW850	Foul pole with mesh, ground sleeve inserted - 50'H				
FPW1060	Foul pole with mesh, ground sleeve inserted - 60'H				
FPW1270	Foul pole with mesh, direct embedment - 70'H				
FPW1480	Foul pole with mesh, direct embedment - 80'H				
PESFP	Stamped drawings and calculations by a licensed professional engineer				





Excellence from Design to Installation 41155 State Highway 10, PO Box 231, Delhi, NY 13753 CALL: 888-975-3343 FAX: 607-746-8481



Part No.	Foul Pole Height	Overall Length	Embedment Depth	Wing Length	# of Wing Panels	Pole Material	Minimum Foundation Diameter
FPW415	15'	17'-6"	2'-6"	7'	1	4" OD x 0.125" Wall Aluminum	18"
FPW420	20'	22'-6"	2'-6"	12'	2	4" OD x 0.125" Wall Aluminum	18"
FPW630	30'	34'	4'-0"	22'	4	6-5/8" OD x 0.280" Wall Aluminum	24"
FPW640	40'	44'	4'-0"	32'	6	6-5/8" OD x 0.280" Wall Steel	24"

PROPRIETARY AND CONFIDENTIAL

THE INFORMATION CONTAINED IN THIS DRAWING IS THE SOLE PROPERTY OF SPORTSFIELD SPECIALTIES INC. ANY REPRODUCTION IN PART OR AS A WHOLE WITHOUT THE WRITTEN PERMISSION OF SPORTSFIELD SPECIALTIES INC. IS PROHIBITED.

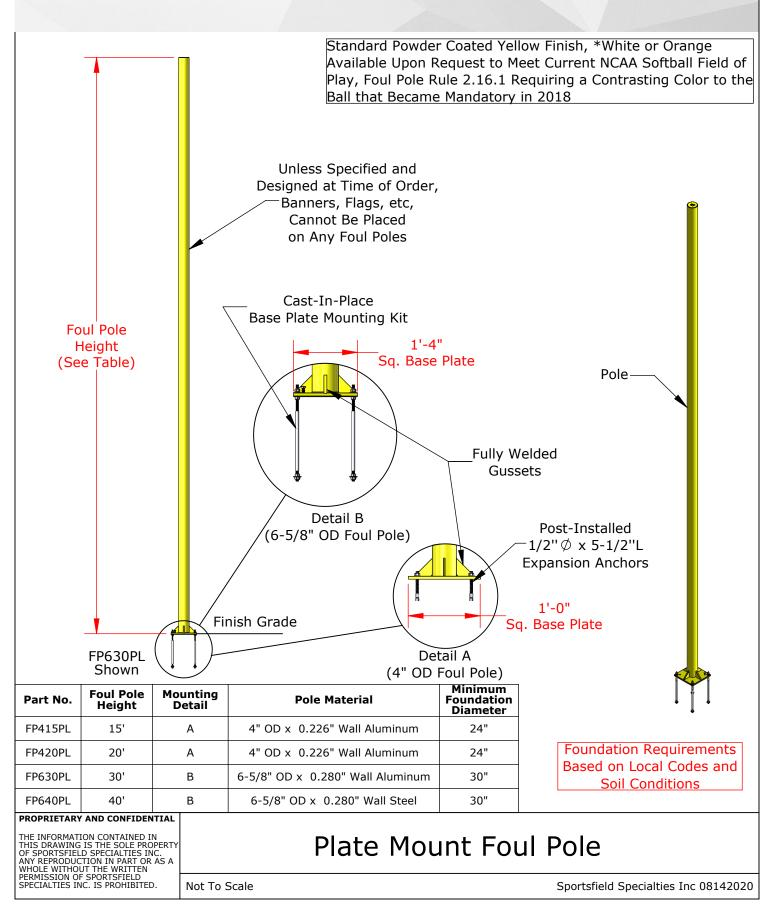
Ground Sleeve Foul Pole with Wing

Not To Scale

Sportsfield Specialties Inc 06302020

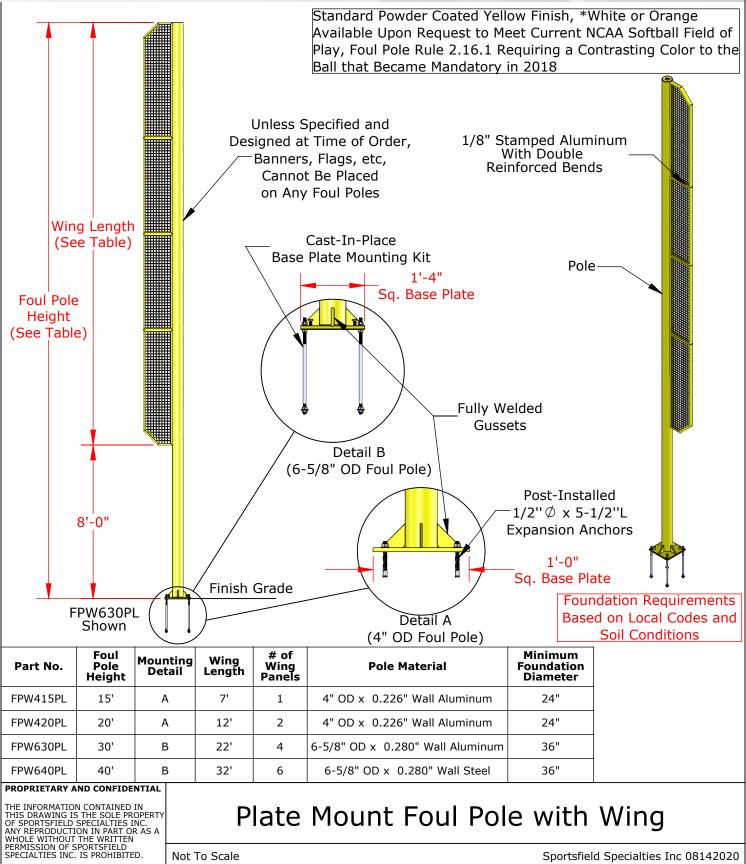


Excellence from Design to Installation 41155 State Highway 10, PO Box 231, Delhi, NY 13753 CALL: 888-975-3343 FAX: 607-746-8481



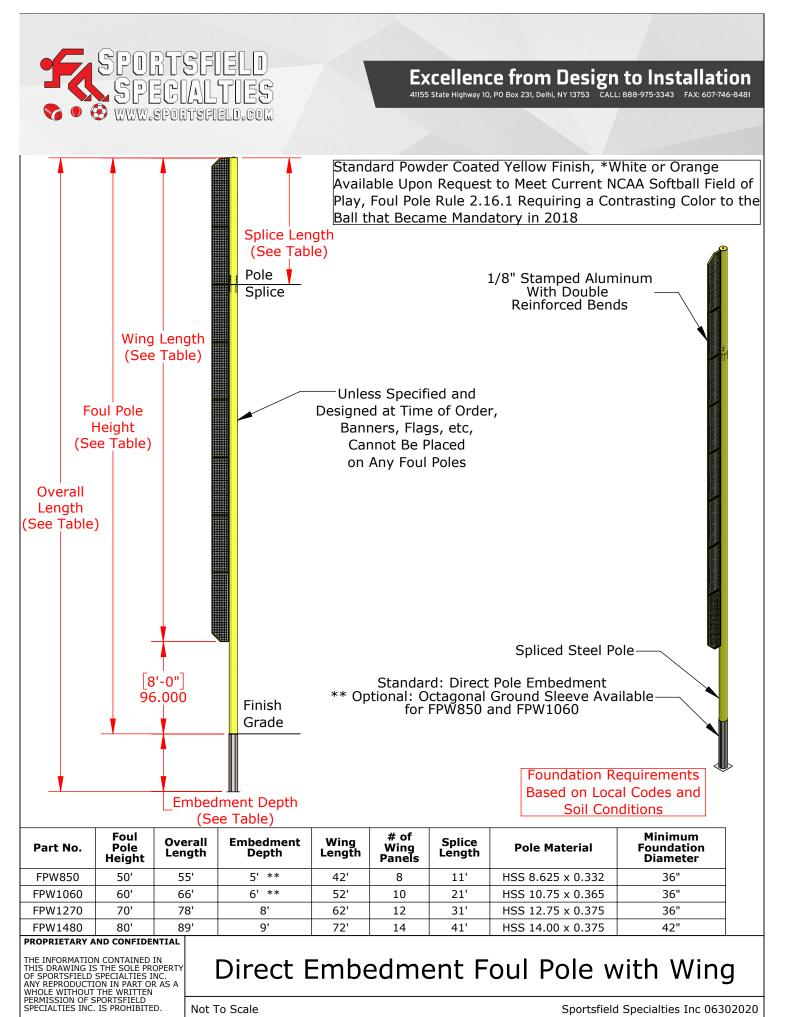


Excellence from Design to Installation 41155 State Highway 10, PO Box 231, Delhi, NY 13753 CALL: 888-975-3343 FAX: 607-746-8481



Not To Scale

Sportsfield Specialties Inc 08142020



Not To Scale

Sportsfield Specialties Inc 06302020

